# **Copy Stands Lighting Equipment**

for Image Capturing and Reproduction

Facts · Specs · Options



HAISER

MADE IN GERMANY

1 m

inch

## **HAISER**<sup>®</sup> FOTOTECHNIK

any two-dimensional originals and Mismall objects require a special set-up for capturing the image: The camera should look vertically down at the subject. In many cases an accurate, repeatable alignment is indispensable. This can be achieved by using special camera stands known as copy stands in the "world of photography".

Stand and lighting equipment together with a suitable camera represent a complete solution for these image capturing jobs. The Kaiser range of camera stands and lighting equipment is organized in "system families", within which the individual components are coordinated to harmonize with each other.

When choosing a "suitable" lighting system, you have to take a variety of issues into consideration: dimensions, condition and reflective properties of the subject to be captures as well as the type of camera used and the exposure parameters.

Accessories specially designed for image capturing tasks is often indispensable for efficient working or at least helpful.

In addition various camera accessory gear and general photographic tools can be used.

- Holding devices Page 22, 23
- Transmitted light sources Page 28
- Accessories and tools Page 27, 29
- Specifications Page 30, 31



© Kaiser Fototechnik All rights reserved.

Photography: Kaiser Fototechnik GmbH & Co. KG Imago, Wolfram Reiff, Heilbronn Rudolph + Partner, Heilbronn MICROBOX GmbH, Bad Nauheim













#### R1 System

High flexibility and extraordinary versatility are the outstanding features of the R1 system. A vast range of components and accessories lets you even cope with special tasks. Page 3

Vertical Stand

This special copy stand for industrial applications features very particular properties.



Page 8

Page 9

### Copylizer

This universal "image capturing tool" comprises a complete reflected/transmitted-light/stand combination.



#### **RD System**

This professional system offers high stability at still compact dimensions and is also available with a motorized height adjustment.

Page 12



#### rePRO System

This system is uncompromisingly designed for heavy loads and outstanding stability and meets all professional requirements in image capturing. It provides the necessary stability especially for high-resolution medium format cameras, micro scanning systems, optical bench view cameras and TV cameras.



Wolfenbüttel Book Reflector 45N

This copy stand is specially designed for digital reproduction of damageable historic books and documents with critical condition, especially for books that cannot be opened for more than 45°.



Page 22

### R2 System

A "amateur" system, but also suitable for professional applications using low weight cameras, and that is also available as a mobile version.

Page 24

## reprokid -

This unit is ideal for all applications where little space and light weight is the issue. Low cost is a welcomed side effect.



Page 26







# Image: Second se

The Universal, Sophisticated, Flexible, Versatile, Multi-functional, Adaptable, Modular System



KAISER R1 System		ŀ	F		k
Stands			-		-
	RSX	RS 10	RS 1	RS 1	RS 1 microdrive
Code number	5512	5513	5510	5511	5507
STAND Base board			e board and column with ted fine grid, cm and inc		
Outside dimensions (cm/in.)	60 x 50 / 23.6 x 19.7	60 x 50 / 23.6 x 19.7	45 x 50 / 17.7 x 19.7	45 x 50 / 17.7 x 19.7	45 x 50 / 17.7 x 19.7
Thickness	32 mm / 1.3 in.	32 mm / 1.3 in.	28 mm / 1.1 in.	28 mm / 1.1 in.	28 mm / 1.1 in.
Base with spirit level		•	•	•	•
Height-adjustable feet	•	•	•	•	•
Column	Matt black anodized alu	minum section tube, 70 n	nm/2.8" wide, cm and inc	ch scales, hand crank for I	neight adjustment.
Height	120 cm / 47.2 in.	100 cm / 39.4 in.	100 cm / 39.4 in.	100 cm / 39.4 in.	100 cm / 39.4 in.
Height adjustment with friction drive	_	_	•	•	_
Rack-and-pinion height adjustment	•	•	-	-	•
Counterbalanced	•	•	•	•	•
Fine drive 1:6	_	_	_	_	•
Locking knob	•	•	-	-	•
Camera arm			Interchangeable		
Type (see page 5)	RTX 🚺	RTP	RA 1	RT 1	RA 1
Adjustability	horizontal, tiltable	horizontal		horizontal	
Camera mount	<sup>3</sup> /8" / <sup>1</sup> /4", changeable	<sup>3</sup> /8" / <sup>1</sup> /4", changeable	<sup>3</sup> /8" / <sup>1</sup> /4", changeable	<sup>3</sup> /8" / <sup>1</sup> /4", changeable	<sup>3</sup> /8" / <sup>1</sup> /4", changeable
Camera positioning device 3	-	•	•	-	•
Camera positions	front/rear	front	front	rear vertical/horizontal	front
	125.5 cm / 49.4 in.	105.5 cm / 41.5 in.	105 cm / 41.3 in.	105 cm / 41.3 in.	105 cm / 41.3 in.
b	18-31cm / 7.1-12.2in.	15.5-23.8cm / 6.1-9.4in.		23-31.8cm / 9.1-12.5 in.	18.7 / 7.4 in.
	60x43cm /23.6x16.9in.				45x43cm / 17.7x16.9in.
	3.5 kg / 7.7 lbs. max.	4 kg / 8.8 lbs. max.	4 kg / 8.8 lbs. max.	3 kg / 6.6 lbs. max.	4 kg / 8.8 lbs. max.







KAISER R1 System			
Lights		R. C.	Provide State
	RB 560 AL	RB 555 AS	RB 551 AB
Code number	5640	5547	5545
LIGHTING UNIT	Consisting of two LED lights with vertical arms.		

### Lights

Consisting of two LED lights with vertical arms. Lights can be swiveled, adjusted in height and shifted horizontally.

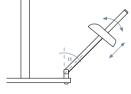
Panel lights for even illumination. Solid aluminum section 2.

Light source	2 x 272 SMD LEDs	2 x 192 SMD LEDs	2 x 192 SMD LEDs
Thermo-management	•	•	-
Color temperature	5600 Kelvin	5600 Kelvin	5600 Kelvin
Color rendition index	CRI = 96	CRI = 96	CRI = 96
Angle of radiation	100°	100°	100°
Illumination with/without diffuser*	6800 / 8000 lux	4600 / 5200 lux	4600 / 5200 lux
Light emitting areas	58 x 16.5 cm / 22.8 x 6.5 in.	39 x 16.5 cm / 15.4 x 6.5 in.	39 x 16.5 cm / 15.4 x 6.5 in.
Power consumption	$2 x \le 40 W$	$2 \text{ x} \le 28 \text{ W}$	$2 \text{ x} \le 28 \text{ W}$
Lights dimmable individually / jointly	• / •	• / •	• / -
Illuminated display	•	•	-
Detachable diffuser	•	•	•
Polarizers	as an accessory (5641)	as an accessory (5548)	as an accessory (5548)
		1	

#### Vertical arms

Steel tube with square cross section. With scale ③. Tilt/angle adjustable by lock joint ①. Mounted with clamp holders ① to boards up to 48 mm / 1.9 in. thick.

Edge dimension	20 mm / 0.8 in.	20 mm / 0.8 in.	20 mm / 0.8 in.



b c

<b>⊺</b> (		,
- с	2	
Ţ		

0 - 90°	0 - 90°	0 - 90°
68.5 - 83 cm / 27 - 32.7 in.	51.5 - 66 cm / 20.3 - 26 in.	51.5 - 66 cm / 20.3 - 26 in.
76 cm / 30 in.	76 cm / 30 in.	76 cm / 30 in.

#### **Thermo-Management**


The thermo-management ensures that the adjusted brightness as well as the color temperature always remain constant, regardless of the room and unit temperature and thus absolutely reproducible results can be achieved.


ī.

Without thermo-management, both brightness and color temperature would change slightly as the temperature changes. For example, when the LEDs heat up during operation (because lightemitting diodes convert a part of the input energy into heat, just like other light sources) or because the ambient temperature is normally not always constant.

This thermo-management includes both **sensor-controlled temperature monitoring with dynamic compensation control** and **elaborate passive cooling** via LED board and aluminum housing.







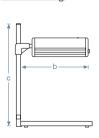
		RAISER R1 System
F	fr	Lights
RB 5070 DX2	RB 5970 UV	
5550	5596	Code number
	lights with vertical arms. I and adjusted in height.	LIGHTING UNIT
Panel lights for even illumina	ation. Sturdy plastic housing.	Lights
2 x 161 High-CRI LEDs	2 x 12 UV-A LEDs	Light source
_	_	Thermo-management
6000 Kelvin	365 nm wave length	Color temperature

-	_	menno-management
6000 Kelvin	365 nm wave length 💿	Color temperature
CRI > 93	-	Color rendition index
110°	100°	Angle of radiation
2400 / 3000 lux	_	Illumination with/without diffuser*
33 x 8.5 cm / 13 x 3.3 in.	33 x 8.5 cm / 13 x 3.3 in.	Light emitting areas
2 x 27 W	2 x 9 W	Power consumption
• / •	• / -	Lights dimmable     individually / jointly
-	-	Illuminated display
•	-	Detachable diffuser
-	-	Polarizers

## Steel tube with square cross section. With scale (3). Tilt/angle adjustable by lock joint (1). Mounted with clamp holders (1) to boards up to 48 mm / 1.9 in. thick.

20 mm / 0.8 in.	20 mm / 0.8 in.	Edge dimension

0 - 90°	0 - 90°	α	
54 cm / 21.3 in.	54 cm / 21.3 in.	b	
76 cm / 30 in.	76 cm / 30 in.	С	



Vertical arms

\* Based on uniform illumination of a 16.5 x 11.5 in. flat subject.







## RAISER Vertical Stand

## The Special Copy Stand

Some working environments and applications require primarily one thing: robustness. Testing stations in manufacturing, design and quality assurance in industrial production, special climatic conditions or the need to adapt additional equipment sometimes require device properties that exceed the usual standards. The Vertical Stand is a unit that can cope with these requirements. It is kind of a "Heavy Metal" version of the R1 system stand with a 8 mm thick metal base board, a suitable column and camera arm.



	with 4407	with 4475
а	83 cm (32.7 in.)	103 cm (40.6 in.)
b	13 cm (5.1 in.)	13 cm (5.1 in.)
С	38 cm (15 in.)	38 cm (15 in.)
Μ	4 kg (8.8 lbs.).	4 kg (8.8 lbs.)

Made in Germany

11-15

Metal Base Plate 5504	<b>Column</b> 4407 / 4475	PL 24Vario LED Desktop Light (3482)	RB 5020 DS2 LED Lighting Unit (5467)
Dark gray finished steel plate with die-cast base for 4407, 4475 or other R1 system columns. Receptacle for accessories (e.g. 5040) with 16 mm (0.6 in.) standard spigot, mounts on right or left side. Height adjustable feet. Dimensions (WxD): 45 x 45 cm (17.7 x 17.7 in.), thickness of plate: 8 mm (0.3 in.), weight: approx. 13.5 kg (29.7 lbs.)	Wide and extremely vibration-resi- stant column of aluminium tubing with dull black anodized surface and cm and inch scales. With mount and fastening mechanism for camera arms. Height adjust- ment by hand crank and gear rack, additional 1:6 fine drive. Weight compensation by built-in roller spring. Locking screw for fixing height adjustment. Cross section approx. 70 x 35 mm (2.8 x 1.4 in.). 4407: Height 80 cm (31.5 in.)	Panel light with 240 SMD LEDs, variable color temperature 3200 - 5600 Kelvin, CRI: 97, angle of radiation 80°, continuously dimmable. Specially structured diffuser screen. Mounting on height-adjustable desktop stand (incl.) or on stands and fixtures with 16 mm (5/8") standard spi- got, such as Magic Arm 5040.	Two panel lights with 105 SMD LEDs each, approx. 6000 Kelvin, CRI > 93, angle of radiation 110°, separately dimmable or in conjunction. Lights can be tilted, swiveled and adjusted in height. Vertical arms 50 cm (19.7 in.), edge dimension 16 mm, with clamp base, tiltable.
	4475: Height 100 cm (39.4 in.) Suitable camera arms: RA 101 (5523) or other R1 system camera arms (see page 5).	<b>RA 101 Camera Arm</b> 5523 See page 5 for description.	<b>"Magic Arm" Hinged Bracket</b> 5040 See page 23 for description.
<b>KAISER</b> FOTOTECHNIK			

# KAISERImage: Image: Image:

## The Complete Reflected/Transmitted-Light/Stand Combination

- For photographic capturing and documentation of subjects of any kind, including three-dimensional subjects.
- For capturing documents, logos, symbols, photos and drawings for further processing in DTP systems or for further use in video conferences or networks.
- For reproducing and documenting X-ray films, large format slides, silhouetted subjects and transparent objects.
- As a video presenter in schools and universities, at training courses and meetings, in advertising, industry, medical imaging and for use by public authorities.
- For integration into evaluation systems for quality testing and monitoring in industry labs.

Everywhere in industry and administration, in medicine, science and research, in the entire area of communication and information technologies, where photos and other originals have to be copied, catalogued, archived or transformed, there is one thing you need apart from the camera system of your own choice: a Kaiser Copylizer. It provides reliable camera mounting and suitable lighting when reproducing and documenting.

The stand can be used either with or without dedicated side lighting units, for which the stand is equipped with suitable mounting provisions.

> Made in Germany



## KAISER Copylizer

## Stand

	Copylizer exe.cutive LED		
Code number	5215		
STAND	Consisting of illumina base plate and column with camera arm.		
Illumina base	Integrated transmitted light source with daylight SMD LEDs, cm and inch scales, height-adjustable feet.		
Outer dimensions	63 x 55 cm / 24.8 x 21.7 in.		
Serviceable illuminated a	rea 50.6 x 36 cm / 19.9 x 14.2 in. (> tabloid format)		
Light source	270 SMD LEDs, 6000 Kelvin, CRI = 95		
cd/m <sup>2</sup> on illuminated surf	ace 8300		
Flicker-free	•		
Dimmable	•		
Base with spirit level	•		
Optional accessories	Surface lighting units, pressure plate, made of crystal glass (5292), metal plate (5294)		
Column	Made of special aluminum tubing. High stability, vibration-resistant. 70 mm/2.8" wide. cm and inch scales. Holding arm made of cast aluminum. Hand crank for height adjustment.		
Height	100 cm / 39.4 in.		
Height adjustment with weight compensation	•		
Camera arm	Type RTP (5524) 🥝 , detachable/interchangeable		
Adjustability	horizontal		
Camera mount	1/4" / 3/8", interchangeable		
Camera positioning devic			
	106 cm / 41.7 in. 13.5 - 21.8 cm / 5.3 - 8.6 in. 59 x 43 cm / 23.2 x 16.9 in. 4 kg / 8.8 lbs. max.		
<b>HAISER</b> FOTOTECHNIK			

## Components + Accessories



The **exe.cutive LED Illumina Base Plate** can be equipped with the columns and camera arms from the Kaiser R1 system (see page 5). Side lighting units can be attached directly. Includes socket and height-adjustable feet. Serviceable illuminated area 50.6 x 36 cm (19.9 x 14.2 in.).



Made of high-quality crystal glass, for "wavy" originals and as a protection for the acrylic glass plate. Can be fitted to the hinge of the illumina base plate and is easily lifted. With adjustable stop guides.



#### Metal Plate

With adjustable stop guides and four round magnets for holding the original. Can be fitted to the hinge ③ of the illumina base plate and can easily be lifted. With printed grid for positioning.

Serves also as a protective cover for the acrylic glass plate.



			HAISER Copylizer
			Lighting Units
RB 525 AS	RB 521 AB	RB 5270 DX	
5284	5282	5278	Code number

#### LIGHTING UNIT

Lights

#### Consisting of two LED lights with vertical arms. Lights can be swiveled and adjusted in height. 5284 and 5282 can also be shifted horizontally.

Panel lights for even illumination. Solid aluminum section (5284, 5282) 💿 or sturdy plastic housing (5278).

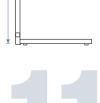
								1	
_ight				EDs	2 x 161 High-CR	EDs	2 x 192 SMD LED	SMD LEDs	2 x 192
anag	Thermo-	Therm	Th		-		-	•	
emp	Colo	C			6000 Kelvir		5600 Kelvin	) Kelvin	5600
ditior	Color ı	Colc	(		CRI > 93		CRI = 96	= 96	CR
of ra	Ang	А			110°		100°	00°	1
Illum ut dif	with/wit	with/\	w	x	2400 / 3000	x	4600 / 5200 lux	5200 lux	4600 /
nitting	Light	Ligh		3.3 in.	33 x 8.5 cm / 13 x	x 6.5 in.	39 x 16.5 cm / 15.4 x	/ 15.4 x 6.5 in.	39 x 16.5 cm
onsu	Powe	Pov			2 x 27 W		$2 \text{ x} \le 28 \text{ W}$	≤ 28 W	2 x ≤
s din Jally /	Liç indiv				• / •		• / -	/ •	•
d disp	Illumina	Illumi			_		-	•	
able (	Deta	De			•		•	•	
Po					-	5548)	as an accessory (55	essory (5548)	as an acce
						I			

## Steel tube with square cross section. With scale. Tilt/angle adjustable by lock joint. ④ Mounted in designated fixtures on Copylizer base plate. ④

6

#### Vertical arms

Edge dimension 20 mm / 0.8 in. 20 mm / 0.8 in. 20 mm / 0.8 in. \* See page 6 for description. \*\* Based on uniform illumination of a 16.5 x 11.5 in. flat subject. 0 - 90° 0 - 90° 0 - 90° α 51.5 - 66 cm / 20.3 - 26 in. 51.5 - 66 cm / 20.3 - 26 in. 54 cm / 21.3 in. b С 76 cm / 30 in. 76 cm / 30 in. 76 cm / 30 in.



FOTOTECHNIK



# HALFER D-Class

# 

## **RD System: The Pro Copy Stand**

The state-of-the-art copy system for digital image capturing:

- Stands with high convenience properties and outstanding stability characteristics.
- LED lighting units for steady high quality light.
- For professional users in industry, administration, research and education.
- For all image capturing tasks requiring high professional demand.

Made In in Germany



## KAISER **RD System**

## Stands

	RSD 1.2	RSDmot 1.2	RSDmot 1.8	
Code number	5602	5603	5600	
STAND	Consists of bas	e board and column with	camera arm.	
Base board	Matt gray, p	rinted fine grid, cm and ir	nch scales.	
Outside dimensions	68x57cm/26.8x22.4in.	68x57cm/26.8x22.4in.	90x73cm/35.4x28.7ir	
Thickness	38 mm / 1.5 in.	38 mm / 1.5 in.	38 mm / 1.5 in.	
Base with spirit level	•	•	•	
Height-adjustable feet	•	•	•	
Column	Matt black anodised aluminium multi-section tube, 105 x 74 mm (4.1 x 2.9 in.), with cm and inch scales			
Height	120 cm / 47.2 in.	120 cm / 47.2 in.	180 cm / 70.9 in.	
Rack-and-pinion height adjustment, counterbalanced, with blocking screw	•	_	_	
Motorized height adjustment with two speeds	-	•	•	
Camera arm	Aluminium section tu	be, rack-and-pinion paral	lel guides, spirit level	
Adjustability	horizontal	horizontal	horizontal	
Blocking screws	•	•	•	
Tiltable mounting plate	± 90°	± 90°	± 90°	
Camera mount	<sup>3</sup> /8" / <sup>1</sup> /4", changeable	<sup>3</sup> /8" / <sup>1</sup> /4", changeable	<sup>3</sup> /8" / <sup>1</sup> /4", changeable	
a b		127 cm / 50 in. 6-22 cm / 2.4-8.7 in.	187 cm / 73.6 in. 6-31 cm / 2.4-12.2 ir	
	47 cm / 18.5 in.	47 cm / 18.5 in.	63 cm / 24.8 in.	
N	1 8 kg / 17.6 lbs. max.	8 kg / 17.6 lbs. max.	8 kg / 17.6 lbs. max	

## Components + Accessories

#### **RD** Columns



#### 5622 5623 5620

#### D Wall Mount

or wall mounting of a RD column. ower part with base, spirit level nd compartment for power supp-Top section adjustable for vertial column positioning.

istance wall - column: approx. 6.5 cm (14.4 in.)



## ΗA FOTOTECHNIK

Height-adjustable feet	•	•	•
Column		anodised aluminium multi- (4.1 x 2.9 in.), with cm a	
Height	120 cm / 47.2 in.	120 cm / 47.2 in.	180 cm / 70.9 in.
Rack-and-pinion height adjustment, counterbalanced, with blocking screw	•	_	_
Motorized height adjustment with two speeds	-	•	•
Camera arm	Aluminium section tu	be, rack-and-pinion parall	el guides, spirit level
Adjustability	horizontal	horizontal	horizontal
Blocking screws	٠	•	•
Tiltable mounting plate	± 90°	± 90°	± 90°
Camera mount	<sup>3</sup> /8" / <sup>1</sup> /4", changeable	<sup>3</sup> /8" / <sup>1</sup> /4", changeable	<sup>3</sup> /8" / <sup>1</sup> /4", changeable
a b c M	127 cm / 50 in. 6-22 cm / 2.4-8.7 in. 47 cm / 18.5 in. 8 kg / 17.6 lbs. max.	127 cm / 50 in. 6-22 cm / 2.4-8.7 in. 47 cm / 18.5 in. 8 kg / 17.6 lbs. max.	187 cm / 73.6 in. 6-31 cm / 2.4-12.2 in. 63 cm / 24.8 in. 8 kg / 17.6 lbs. max.
5617 5616	Base Stand 75H	Copy Table	Table Frame
<b>Base Board</b> (5616) and <b>Trans-Illuminator</b> (5617). For insertion into the base stand 75H (5618).	Heavy-duty. For moun- ting RD columns with base 5625. 88 x 75 x 78 cm (34.6 x 29.5 x 30.7 in.).	Wheeled base stand for mounting an RD column. Dimensions (WxHxD): 92 x 49 x 68 cm (36.2 x 19.3 x 26.8 in.).	Low copy table with matt-grey base board. Height: 31 cm (12.2 in.) with casters, 25 cm (9.8 in.) with feet.
Column Base		Base Stand	
For mounting a RD colun on a base stand 75H (56 copy table (5712), table f	518), <sub>5625</sub>	For converting RSD 1.2 and RSDmot 1.2 (5603 stands from table to fre	) copy

copy table (5712), table frame (5630) or on table and work

plates.

stands from table to free-standing model. 58 x 51 x 60 cm (22.8 x 20.1 x 23.6 in.).

<b>KAISER</b> <b>RD System</b> Lights				
	RB 560 AL	RB 570 AX	RB 555 AS	RB 551 AB
Code number	5640	5652	5547	5545
LIGHTING UNIT	·		Consisting of two LED lights with vertic	

Lights can be swiveled, adjusted in height and shifted horizontally.

Panel lights for even illumination. Solid aluminum section 2.

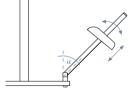
C C	0		
Light source	2 x 272 SMD LEDs	2 x 192 SMD LEDs	2 x 192 SMD LEDs
Thermo-management	•	•	-
Color temperature	5600 Kelvin	5600 Kelvin	5600 Kelvin
Color rendition index	CRI = 96	CRI = 96	CRI = 96
Angle of radiation	100°	100°	100°
Illumination with/without diffuser*	6800 / 8000 lux	4600 / 5200 lux	4600 / 5200 lux
Light emitting areas	58 x 16.5 cm / 22.8 x 6.5 in.	39 x 16.5 cm / 15.4 x 6.5 in.	39 x 16.5 cm / 15.4 x 6.5 in.
Power consumption	$2 \text{ x} \le 40 \text{ W}$	$2 \text{ x} \le 28 \text{ W}$	$2 x \le 28 W$
Lights dimmable individually / jointly	• / •	• / •	• / -
Illuminated display	•	•	-
Detachable diffuser	•	•	•
Polarizers 3	as an accessory (5641)	as an accessory (5548)	as an accessory (5548)

#### Vertical arms

Lights

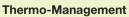
Steel tube with square cross section. With scale 5. Tilt/angle adjustable by lock joint 1. Mounted with clamp holders 1 to boards up to 48 mm / 1.9 in. thick (5652: up to 55 mm / 2.2 in.).

Edge dimension	20 mm / 0.8 in.	25 mm / 1 in.	20 mm / 0.8 in.	20 mm / 0.8 in.



b С

e	0 - 90°	0 - 90°	0 - 90°	0 - 90°
)	68.5 - 83 cm	/ 27 - 32.7 in.	51.5 - 66 cm / 20.3 - 26 in.	51.5 - 66 cm / 20.3 - 26 in.
;	76 cm / 30 in.	87 cm / 34.3 in.	76 cm / 30 in.	76 cm / 30 in.



The thermo-management ensures that the adjusted brightness as well as the color temperature always remain constant, regardless of the room and unit temperature and thus absolutely reproducible results can be achieved.

Without thermo-management, both brightness and color temperature would change slightly as the temperature changes. For example, when the LEDs heat up during operation (because light-emitting diodes convert a part of the input energy into heat, just like other light sources) or because the ambient temperature is normally not always constant.

This thermo-management includes both sensor-controlled temperature monitoring with dynamic compensation control and elaborate passive cooling via LED board and aluminum housing.







			RAISER RD System
	i i i	A A	Lights
RB 100D (4)	RB 5070 DX2	RB 5970 UV	
5648	5550	5596	Code number
Cor	nsisting of two LED lights with vertical a	rms.	LIGHTING UNIT

#### Consisting of two LED lights with vertical arms. Lights can be swiveled and adjusted in height.

Panel lights for even illumination. Sturdy plastic housing.

2 x 504 High-CRI LEDs	2 x 161 High-CRI LEDs	2 x 12 UV-A LEDs	Light source
_	-	-	Thermo-management
5600 Kelvin	6000 Kelvin	365 nm wave length 🜀	Color temperature
CRI ≥ 95	CRI > 93	_	Color rendition index
85°	110°	100°	Angle of radiation
11000 / - lux	2400 / 3000 lux	_	Illumination with/without diffuser*
51 x 36 cm / 20.1 x 14.2 in.	33 x 8.5 cm	33 x 8.5 cm	Light emitting areas
2 x 100 W	2 x 27 W	2 x 9 W	Power consumption
• / -	• / •	• / -	Lights dimmable individually / jointly
_	_	_	Illuminated display
built-in diffuser	•	_	Detachable diffuser
_	_	_	Polarizers

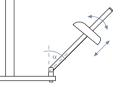
## Steel tube with square cross section. With scale (3). Tilt/angle adjustable by lock joint (1). Mounted with clamp holders (1) to boards up to 48 mm / 1.9 in. thick (5648: up to 55 mm / 2.2 in.).

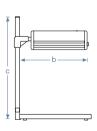
#### Vertical arms

Lights

25 mm / 1 in.	20 mm / 0.8 in.	20 mm / 0.8 in.	Edge dimension

0 - 90°	0 - 90°	0 - 90°	α
74.5 cm / 29.3 in.	54 cm / 21.3 in	54 cm / 21.3 in	b
87 cm / 34.3 in.	76 cm / 30 in.	76 cm / 30 in.	С





\* Based on uniform illumination of a 16.5 x 11.5 in. flat subject.











# **KAISER** rePRO

The System for Highest Professional Requirements

When you need a maximum in stability, solidity and load capacity, the Kaiser rePRO system is the right choice. This system is not only at home in photo and video studios, but also in technology, forensics and science, education, research and media production. Because of its extremely high level of stability the rePRO system is especially suitable to capture large format reflective or transparent originals. This modular-designed stand is available in several versions: with a table with fixed working height, with a motorized height-adjustable table and without a table. According to the job, the table with fixed working height can be equipped with a large base plate or with a trans-illuminator for translucent originals.

The positioning of the camera level is motorized throughout the entire column height either by cable remote control or, with some versions, computerized via PC/laptop using the Kaiser autoDrive program. With this program, height positions can be stored and retrieved with approx. 1/100 millimeter repeat accuracy and the brightness of the RB 570 AX LED lighting unit can be controlled.

The version with height-adjustable table has a motorized table and a motorized camera carrier that can be moved along the complete height of the column. This offers enormous flexibility with respect to shooting distance and possible working positions. The version without a table provides for a different sort of flexibility, because it can be combined with various existing working planes.

For precise positioning of the optical axis of the camera, the camera carrier can be shifted horizontally via parallel guides with gear rack and, in addition, can be tilted by  $\pm$  90° with high-precision fine adjustment. The column, made of a multi-section special extrusion, is mounted to a firmly attached cast base and is extremely sturdy and vibration-resistant.

These professional work stations - equipped with a suitable camera system of your choice and one of the RB 570 AX or RB 100D light-ing units - offer optimum conditions for sophisticated image capturing tasks.







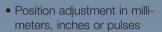
## **HAISER** autoDrive

## **Copy Stands with Automatic Height Adjustment**

With the RSP 1.5 autoDrive and RSP Xtra autoDrive copy stands height is adjusted via a **cable remote control** that can easily store four height positions and retrieve them at the touch of a button. As an alternative you may install the **Kaiser autoDrive program** on your PC or laptop for height adjustment and brightness control of the RB 570 AX LED lighting unit.

### Kaiser autoDrive Control Program

- Application: computer-controlled height adjustment for certain copy stands and columns, brightness control for certain LED lighting units
- Direct access height adjustment via scroll bar, different speed rates
- Pre-selected height adjustment plus preset brightness level by selecting a predefined project (target position, description of the project and, if needed, the brightness settings)
- 1/100 millimeter repeat accuracy
- Separate brightness control of left and right light
- Largely intuitive user interface, clearly laid out menus and explanatory texts (can be switched off)
- Projects can be saved, retrieved, newly created, copied, edited and deleted. Max. 500 projects, list can be sorted
- Multiple input fields for project description, e.g. camera, lens, focal length, template size. For reproducible results
- Event log to display drive status, etc.



- Language selectable: German or English
- Emergency stop via program, space bar on the computer keyboard or cable remote control
- System requirements: Win 2000, Win XP, Win 7, Win 8.1, Win 10, Win 11



5613 with 5618, 5610, 5617 and 5652

**MMMMMMM** 



## **HAISER** rePRO



## **RSP 1.5** Components

	RSP autoDrive 1.5	RSP 1.5
Code number	5613	5612
COLUMN	Column with camera carrier, cable remote control, control unit and control program	Column with camera carrier and cable remote control
Column	Multi chamber aluminum se printed cm an	
Height	150 cm / 59 in.	150 cm / 59 in.
Cross section	120 x 80 mm / 4.7 x 3.1 in.	120 x 80 mm / 4.7 x 3.1 in.
Height adjustment came	era carrier	
Motorized	•	•
Cable remote control	2 travel speeds, memory buttons for 4 height positions	2 travel speeds
Via PC/laptop	with Kaiser autoDrive control program	-
Drive via worm-gear	self-limiting	self-limiting
Adjustment speed	constant, independent of load	constant, independent of load
Automatic end switch	•	•
Camera Carrier	<ul> <li>Cast aluminum, horizontally adjustable via parallel guides with gear rad camera mounting plate 13 x 13 cm / 5.1 x 5.1 in., tiltable ± 90° by high-precision fine adjustment</li> </ul>	
Right-/left-hand operation	•	•
Position lockable	•	•
Mounting thread	1/4" / 3/8", interchangeable	1/4" / 3/8", interchangeable
Spirit level	•	•



#### **Trans-Illuminator**

- --

For insertion into the Table Frame (5615) and the Base Stand 75H (5618) Working area: 80 x 60 cm / 31.5 x 23.6 in. Illuminated area: 48 x 43 cm / 18.9 x 16.9 in. Glass plate Lamps: 4 x 55 W compact fluorescent lamps Color temperature: 5400 K, CRI=90-100 Average service life: 8,000 hours Continuously dimmable Fan cooling, no thermal load on originals. Luminance: 6,700 cd/m<sup>2</sup> Uniformity: 85% High-frequency operation



#### Base Board

For insertion into the Table Frame (5615) and the Base Stand 75H (5618) Dimensions (WxD): 80 x 60 cm / 31.5 x 23.6 in.

Thickness: 38 mm / 1.5 in.

Specification: High-compressed wooden material, all-side plasticlaminated, printed grid and cm/inch scales

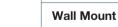
Includes slide-in carrier for control box of optional lighting unit

#### **Table Frame**

For columns 5612 and 5613. Incl. base. Sturdy steel tube construction, demountable. With stacking tray 79.5 x 49 cm (31.3 x 19.3 in.)

Dimensions without base (WxHxD): 88 x 66 x 78 cm (34.6 x 26 x 30.7 in.) Required floor space (WxD): 88 x 104 cm (34.6 x 41 in.)





For mounting a RSP column (e.g. 5612, 5613) to a wall. Lower part with base, spirit level and compartment for powersupply.

Top section adjustable. Distance wall column: approx.

35 cm (13.8 in.)

#### 75H Base Stand

Height approx. 75 cm (29.5 in.), allows convenient working in a sitting or standing position.

Welded tubular steel construction, sturdy and heavy-duty.

Base 5610 is required for mounting a column 5612 or 5613.

88 x 75 x 78 cm (34.6 x 29.5 x 30.7 in.)





217 cm 7.1 ft. with 5615)

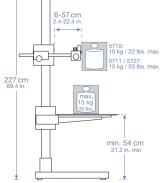
226 cm

7.4 ft. with 5618)

6-28 cm



			HAISER rePRO
			Stands
RSP Xtra	RSP Xtra autoDrive	RSP 2motion	
5711	5727	5710	Code number
Column with camera carrier, cable remote control and column foot	Column with camera carrier, cable remote control, control unit, control program and column foot	Column with camera carrier, cable remote control, column foot and base board	STAND
Multi chamber alumir	num section, matt black anodized, printed	d cm and inch scales	Column
216 cm / 85 in.	216 cm / 85 in.	216 cm / 85 in.	Height
120 x 80 mm / 4.7 x 3.1 in.	120 x 80 mm / 4.7 x 3.1 in.	120 x 80 mm / 4.7 x 3.1 in.	Cross section
	1	Height ad	justment camera carrier
•		•	Motorized
2 travel speeds	2 travel speeds, memory buttons for 4 height positions 2	2 travel speeds	Cable remote control
-	with Kaiser autoDrive control program	-	Via PC/laptop
self-limiting	self-limiting	self-limiting	Drive via worm-gear
constant, independent of load	constant, independent of load	constant, independent of load	Adjustment speed
•	•	•	Automatic end switch
•	•	•	Anti-collision device
		Heigh	t adjustment base board
_	_	•	Motorized
_	_	2 travel speeds	Cable remote control
-		self-limiting	Drive via worm-gear Automatic
-	-	•	end switch
_	_	•	Anti-collision device
_	-	160 cm / 63 in.	Max. working span
position lockable, camera mo	djustable via parallel guides with gear rac punting plate 13 x 13 cm / 5.1 x 5.1 in., t 1/4"/3/8", interchangeable mounting thre	iltable $\pm$ 90° by high-precision	Camera Carrier
(to be used with table 5630 or	existing tables)	steel panel with stabilizing substructure	Base Board
		129 x 89 cm / 50.8 x 35 in.	Dimensions
	Double strutted steel tube		Column Foot
•	•	•	Cast column socket
•	•	•	Height-adjustable feet
83 x 140 cm / 32.7 x 55.1 in.	83 x 140 cm / 32.7 x 55.1 in.	129 x 164 cm / 64.6 in.	Required floor space
			6-57 cm 2.4-22.4 in. I ← → ►I









## Accessories + Components





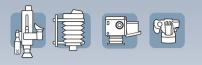


	Book Cradle 45/30	Table Frame	Table for Copying Works
Code number	5631	5630	5712
	<ul> <li>For books with open sizes up to 73 x 45 cm (28.7 x 17.7 in.) and a thickness of 15 cm (5.9 in.)</li> <li>Pressure plate made of 6 mm thick float glass</li> <li>Antireflection coating on both sides</li> <li>Lockable</li> <li>Lockable</li> <li>Locates automatically in opening position</li> <li>Platforms 30x45 cm (11.8x17.7 in.) each</li> <li>With foam-padding</li> <li>Adjustable space for spines of different sizes</li> <li>Height of platforms adjustable</li> <li>Automatic pressure control</li> <li>Quick pressure release and subsequent resetting with previous pressure</li> <li>Fold-out support bracket to hold large-sized books</li> <li>Dimensions (WxHxD): 86 x 55.5 x 65 cm (33.9 x 21.9 x 25.6 in.)</li> <li>Weight: approx. 57 kg (126 lbs.)</li> </ul>	<ul> <li>For 5631 Book Cradle</li> <li>Sturdy steel tube construction</li> <li>Matt-grey, plastic-laminated base board 86 x 3.2 x 60 cm (33.9 x 1.3 x 23.6 in.)</li> <li>Can be equipped with casters or height-adjustable feet</li> <li>Also suitable as copy table for RSP Xtra (5711) and RSP Xtra autoDrive (5727) copy stands</li> <li>R1 and RD system columns can be mounted via base (optional, 4427 resp. 5625)</li> <li>Dimensions (WxD): 92 x 68 cm (36.2 x 26.8 in.)</li> <li>Height: 31 cm (12.2 in.) with feet</li> </ul>	<ul> <li>For RSP Xtra (5711) and RSP Xtra autoDrive (5727) copy stands</li> <li>Sturdy steel tube construction, lower rods with additional track rollers for sliding on the RSP Xtra (autoDrive) copy stand base</li> <li>Matt-grey, plastic-laminated base board 86 x 3.2 x 60 cm (33.9 x 1.3 x 23.6 in.)</li> <li>Four casters (two lockable)</li> <li>Dimensions (WxHxD): 92 x 49 x 68 cm (36.2 x 19.3 x 26.8 in.)</li> <li>Also suitable as a table for Book Cradle 5631</li> <li>R1 and RD system columns can be mounted via base (optional, 4427 resp. 5625)</li> </ul>
RSP Xtra/2	motion Columns	Magnetic Subject Holders	Close-Up-Adapter
specification stands (page 5709: RSP ) cable remote 5725 came	ening with wall mount 5614. For as see description of respective copy e 19). Comes without column foot. Xtra Column, with camera carrier and e control 5: RSP Xtra autoDrive Column, with era carrier, cable remote control, con- unit and control program	2 x 294 mm (11.6 in.) and 2 x 375 mm (14.8 in.) long, e.g. for base board of RSP 2motion.	Bracket to reduce the minimum ca- mera-to-base board distance. Mounts on the camera carrier.
5709	5708: RSP 2motion Column, with camera carrier, cable remote control and base board	rePRO Base For RSP columns. Cast aluminum. Built-in spirit level. 5610	rePRO Adapter For use of R1 system camera arms with RSP or RSD/RD copy stands / columns.
5725		rePRO Wall Mount	Foot Pedal Shutter Release
	5708	For mounting a RSP column (e.g. 5708, 5709, 5725) to a wall. Lower part with base, spirit level and compartment for power supply. Top section	For triggering a camera with the foot, e.g. when the hands are used for other activities. Dimensions foot switch: 135 x 71 x 45 mm (5.3 x 2.8 x 1.8 in.) Cable length:
	ŀ	adjustable. Distance wall - column: approx. 35 cm (13.8 in.)	1.80 m (5.9 ft.) Weight: 300 g (10.6 oz.) Detailed description see page 29.
HAISER FOTOTECHNIK		5614	STILL STATE

		<b>HAISER</b> rePRO
		Lights
RB 100D	RB 570 AX	
5648	5652	Code number
Consisting of two LED lig Lights can be swiveled and adjusted in height.	ghts with vertical arms RB 570 AX can also be shifted horizontally.	LIGHTING UNIT
Panel lights for even illumination. or solid aluminum		Lights
2 x 504 High-CRI LEDs	2 x 272 SMD LEDs	Light source
-	•	Thermo-management*
-	•	autoDrive compatible
5600 Kelvin	5600 Kelvin	Color temperature
CRI ≥ 95	CRI = 96	Color rendition index
85°	100°	Angle of radiation
11000 / - lux	6800 / 8000 lux	Illumination with/without diffuser**
51 x 36 cm / 20.1 x 14.2 in.	58 x 16.5 cm / 22.8 x 6.5 in.	Light emitting areas
2 x 100 W	$2 x \le 40 W$	Power consumption
• / -	• / •	Lights dimmable individually / jointly
-	•	Illuminated display
built-in diffuser		Detachable diffuser
-	as an accessory (5641)	Polarizers
Steel tube with square cross section. With Mounted with clamp holders to		Vertical arms
25 mm / 1 in.	25 mm / 1 in.	Edge dimension
		* See page 6 for description.
		** Based on uniform illumination of a 16.5 x 11.5 in. flat subject.
0 - 90°	0 - 90°	
74.5 cm / 29.3 in.	68.5 - 83 cm. / 27 - 32.7 in.	b
87 cm / 34.3 in.	87 cm / 34.3 in.	
RB 570 V01,		<b>HAISER</b> FOTOTECHNIK

## KAISER Wolfenbüttel Book Reflector 45N

## Special Copy Stand + Components





## Wolfenbüttel Book Reflector 45N 5780

For digital reproduction of damageable historic books and documents with critical condition, especially for books that cannot be opened for more than 45°. All movements are done manually for maximum protection of the book. For books with page dimensions up to 45 x 45 cm (17.5 x 17.5 in.) and a thickness of 20 cm (7.9 in.). Covered area close to fold: approx. 4 mm.

#### **Provisions:**

- horizontally movable table
- padded book spine rest
- padded book cover rests, individually horizontally movable
- adjustment of the inclination of the side rests
- vertically movable mirror wedge with counter balance mounting and brake via bowden wire
- separate camera stand, camera carrier with 22.5° inclination and 40 cm (15 in.) travelling distance
- adjustable holding arm for camera

#### Functional principle:

The opened book is placed in a V-shaped book cradle. A V-shaped wedge with a glass plate on one side and a mirror on the opposite side is moved manually into the book and is locked into position. The two side rests that are opened at an angle of a bit more than 45° are manually moved to the book cover at 45°. The glass plate of the wedge flattens the page that has to be reproduced. The mirror image is now digitally photographed or scanned. A suitable software will now convert the digital image into a true sided image.

al image into a true sided image. Basic table: 88 x 75 x 78 cm (34.6 x 29.5 x 30.7 in.) (WxHxD) Total height of book reflector: 207 cm (81.5 in.)

Total height of camera stand: 200 cm (78.7 in.)



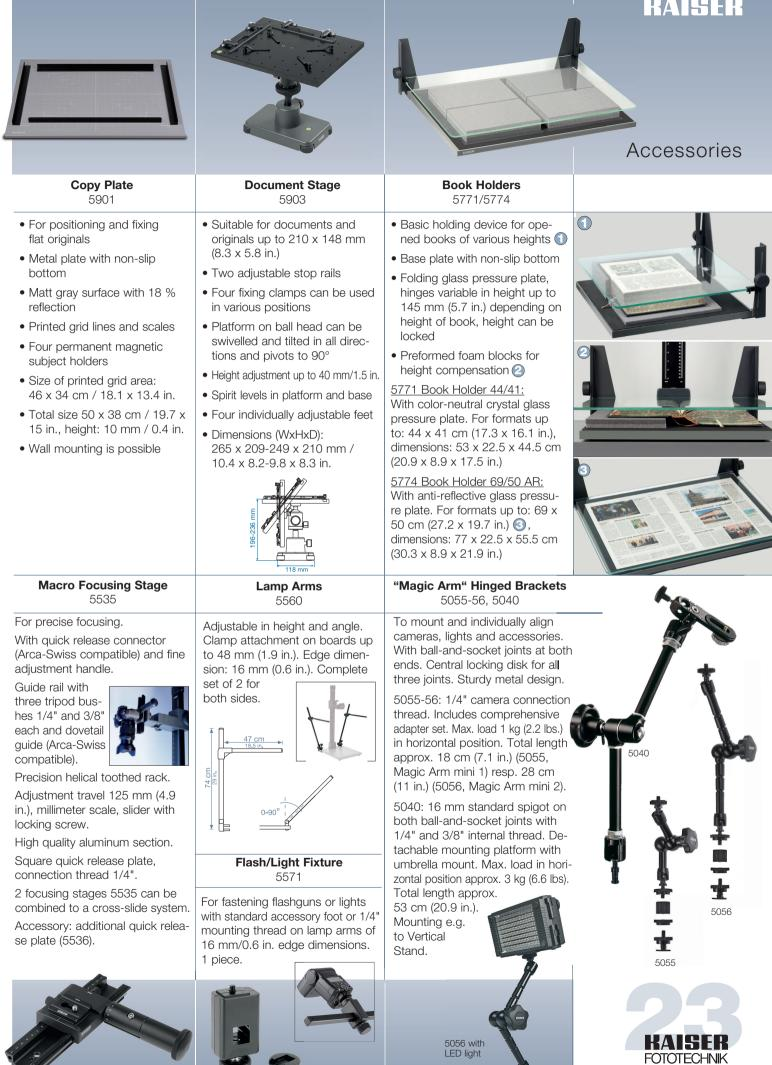


Made in Germany

The Wolfenbüttel Book Reflector is a public private partnership development of Kaiser Fototechnik, Image Engineering Cologne and the Herzog-August Library of Wolfenbüttel, Germany.

	Adjustment Stop	Lighting Unit
Code number	5608	5781
	For parallel alignment of the camera stand. Distance selectable.	<ul> <li>Panel light with 272 SMD LEDs, 5600 Kelvin, CRI = 96, thermo-management, light emitting area 58 x 16.5 cm (22.8 x 6.5 in.). Sturdy aluminum housing, can be swiveled, adjusted in height and shifted horizontally. Removable soft screen.</li> <li>Vertical arm 142 cm (55.9 in.), edge dimension 25 mm (1 in.), with clamp holder, can be tilted.</li> </ul>
HAISER FOTOTECHNIK	0 7 7 8	

## **HAISER**





# **HAISER** R2

Compact, Flexible, Stable

Copy stands and lighting units of the R2 family are lighter versions of the R1 system. Designed for light-weight cameras, their dimensions and stability is ideal for copy work.

The stands are excellent for compact cameras and lightweight system cameras, but also suitable for industrial and professional applications.

(

There is also a range of suitable lighting units: with recent LED light or with high-frequency fluorescents.

*000 3100 0* 

Made in Germany



KAISER R2 System					
	RS 2 XA	RS 2 CP		il s	
Code number	5411	5301			
Base Board	Matt gray, printed fine grid, cm ar	nd inch scale, 25 mm / 1 in. thick.			
Dimensions	40 x 50 cm / 15.7 x 19.7 in.	40 x 42 cm / 15.7 x 16.5 in.		∐   <b>    -</b> c	►I
Base	Cast aluminum	Steel panel		5411	J 1 5301
Column	Matt black anodized aluminum sec cm and inch scales, hand cra		a	79.5 cm / 31.3 in.	64 cm / 25.2 in.
Height	76 cm / 29.9 in.	60 cm / 23.6 in.	b	12.5-19.5cm / 4.9-7.7 in.	12.5-19.5cm / 4.9-7.7 in.
Foldable 🕗	-	•	С	44.5 cm /	37 cm /
Camea arm	Horizontally adjustable ①, setting range	7 cm / 2.8 in., connecting thread 1/4".		17.5 in.	14.6 in.
Scope of supply	Copy stand	Copy stand, carrying case	M	1.5 kg / 3.3 lbs.	1.5 kg / 3.3 lbs.



Lic	hts	
-15	,,,,,,,,,,,,,,,,,,,,,,,,,,,,,,,,,,,,,,,	

	RB 5020 DS2	RB 218N HF	Image Capturing Set R2N CP
Code number	5467	5464	5304
LIGHTING UNIT Lights		nts and vertical arms. It banks	Comprises RS 2 CP (5301) copy stand and RB 218N HF (5464) lighting unit.
Lamp type	SMD LEDs, CRI>93	Compact fluorescent lamps, CRI=90-100	5301 and 5304 in padded
Lamps	2 x 105 LEDs	2 x 18 W	carrying case (67 x 47 x
Color temperature	6000 Kelvin	5400 Kelvin	23 cm / 26.4 x 18.5 x 9.1 in.) with handle and
Dimmable	•	-	shoulder strap.
High-frequency operation	DC	•	
Diffuser	removable fabric diffuser	as an accessory (code number: 5466)	Station of the second s
Vertical Arms	Steel tube with square cross section	on, edge dimension 16 mm / 0.6 in.	
Attachment	With clamp holders on board	ls up to 48 mm / 1.9 in. thick.	
Tilt/angle adjustable	•	•	
Height continuously adjusta	ble •	•	
Lights can be swiveled	•	•	
	0-90°,	43 cm 16.9 in. 43 cm 16.9 in. 50 cm 19.7 in. 19.7 in.	

b

¥

Ę

**HAISER** FOTOTECHNIK

П



## RAISER "reprokid"

## - the "Desktop"-Stand

"reprokid" is a small, lightweight, compact stand for small, lightweight, compact cameras and smartphones.

This unit is "good enough" for wherever the requirement is for minimum space and light weight.

This stand is available with lighting unit for photofloods or without surface lighting unit, then for use with desktop lights.

	Copy Stand with Base Board and Column	Copy Stand with Base Board, Column and Lighting Unit	PL24 Vario 2Kit Desktop Lighting Kit
Code number	5361	5360	5852
	Base board: Matt gray, 32 x 38 cm (12.6 x 15 in.), 19 mm (0.75 in.) thick. Column: 59 cm (23.2 in.) high, with cm and inch scales, height- adjustable camera arm with locking knob, 1/4" connecting thread.	Base board: Matt gray, 32 x 38 cm (12.6 x 15 in.), 19 mm (0.75 in.) thick. Column: 59 cm (23.2 in.) high, with cm and inch scales, height- adjustable camera arm with locking knob, 1/4" connecting thread. Lighting unit: Round rods, with two tiltable E27 lamp sockets for photo-	With two panel lights: each with 240 SMD LEDs, variable color temperature 3200 - 5600 Kelvin, CRI: 97, angle of radiation: 80°, continuously dimmable, panel size: 14.7 x 21.4 cm (5.8 x 8.4 in.), specially structured diffuser screen, swi- vel joint. With height adjustable desktop stands with round base for stable stand with low space requirement.
		floods 2 x 250 W max. (not inclu- ded).	Smartphone Mount
HAISFR	63.5 cm 25 in. 32 cm 12.6 in.		Rubberized quick clamp with 55 - 90 mm (2.2 - 3.5 in.) span width. Three 1/4" tripod threads for universal application.

32 cm -

Made

in Germany

FOTOTECHNIK

-38 cm -15 in.

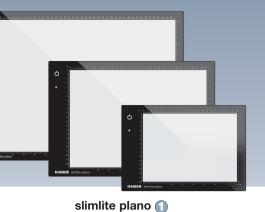


		0304 0000	
KR90 LED Ring Light	Slide Duplicator	Silicone Blower Bellows	"Clear Gear" Compressed Gas Cleaner
3250	6506	6304/6306	6308/6310
<ul> <li>Professional ring light with 30 three-chip high-perfor- mance LEDs, approx. 5500 K.</li> <li>Wide angle of radiation (110°), minimum working distance is only 3 cm (1.2 in.).</li> <li>Illuminance at 30 cm (11.8 in.) approx. 2100 lux.</li> <li>Lithium ion battery with deep discharge protection, operating time at full illumi- nation approx. 3 hours.</li> <li>No illuminance drop-off due to battery consumption.</li> <li>Highly durable duralumin housing with 77 mm connecting thread and 1/4" tripod thread.</li> <li>Includes adapter rings from 52 to 72 mm, quick charger and car charger cable.</li> </ul>	35 mm slides up to a mount thickness of 3 mm.	<ul> <li>For contact-free, gentle cleaning of sensitive surfaces, even in hard-to-reach areas.</li> <li>Strong blowing effect. Stable air nozzle with soft tip to protect the surface.</li> <li>Rear air duct valve.</li> <li>Easy handling due to dimensionally stable, permanently elastic, ageingresistant and abrasion-proof silicone bellows.</li> <li>With flat base.</li> <li>6304: "Compact" 128 mm (5 in.) / ø 47 mm (1.9 in.)</li> <li>6306: "Typhoon Swing" Tiltable air nozzle and suction foot. 182 mm (7.2 in.) / ø 64 mm (2.5 in.)</li> </ul>	For touch-free dust removal. Propane/butane mixture. 6308: 200 ml 6310: 400 ml, special high pressure version
		Statement Limite	Clause
Cleaning Sets	Cleaning Brushes	SpeckGRABBER	Gloves
Cleaning sets are available in many different combina- tions. See our website for more products.	Antistatic brushes, clean and discharge static char- ges. Mixture of natural fibres and conductive syn- thetic fibres. Can be rinsed out. Sizes (width): 20, 30, 60, 100 mm (0.8, 1.2, 2.4, 3.9 in.).	Removes individual parti- cles of dust and dirt from sensitive surfaces without damaging them or leaving any residues on them. For camera sensors, SRL mirrors, lenses, oculars, films, slides, etc.	Cotton gloves, washable at all temperatures, sizes L (standard) and XL. Antistatic gloves, made of soft micro fibre, with con- ductive fibres interwoven. Discharge static charges and preventing dust attrac-
Antistatic Clothes	Anti-Static Film Cleaner	Tip with high adhesive strength. Can be cleaned	ting electrostatic charges. Lint-free, washable.
Microfibre clothes with antistatic provisions. Different sizes.	With two anti-static brushes in a solid steel frame, for cleaning both sides of films and originals at the same time. Sizes (width): 35, 70, 100 mm (1.4, 2.8, 3.9 in.).	without affecting its adhe- sive strength. Available with standard handle or with rubber- coated handle.	
D P			

**HAISER** FOTOTECHNIK



## Light Boxes Transmitted Light Sources



2458

#### FilmCopy Vario 🕄

2457 / 2458

Code number	2453	2454	2455
Light source	23 LEDs	33 LEDs	90 LEDs
Illuminated area	22 x 16 cm	32 x 22.8 cm	42.9 x 30.9 cm
Color temperature	5000 Kelvin		
Color rendition index	CRI: 95		
Luminous density	750 cd/m <sup>2</sup>	600 cd/m <sup>2</sup>	650 cd/m <sup>2</sup>
Dimmable	with touch switch		
DC operation*		•	
Battery operation	•		
Mains operation		•	
Outside dimensions	29 x 20 x 0.8 cm 11.4 x 7.9 x 0.3 in.	39 x 27 x 0.8 cm 15.4 x 10.6 x 0.3 in.	50 x 35 x 0.8 cm 19.7 x 13.8 x 0.3 in

Stable holding device for the exact positioning of slides and negatives of various formats. For digitizing by using a camera mounted to a copy stand or tripod. To use on light boxes.

Incl. insert for 35 mm slides in 5 x 5 cm mounts, 24 x 36 mm format masks and overlay mat.

Optional accessories: format masks / glass inserts for film strips and cut single slides and negatives 4.5 x 6 cm to 6 x 9 cm and 24 x 66 mm panoramic film format.

2457 FilmCopy Vario

2458 FilmCopy Vario Kit: 2457 and Light Box 2453

\* no mains frequency flicker





	MultiTrig AS 5.1	MonoCR	Foot Pedal Shutter Release
Code number	7001	6187-96	5768
	Radio Trigger / Cable Remote Control Transmitter/receiver set	Cable remote control	Cable remote control
Cable controlled	•	•	•
Radio controlled	•	-	-
Half shutter	•	•	-
Bulb shot	•	•	•
Single button operation	•	•	•
Controll LED	•	-	-
Special features	Also suitable as a radio trigger for shoe-mount flashes and studio flashes	Color marking for bulb shot	Foot switch with cast aluminum housing, IP54

For Canon, Fujifilm, Leica, Minolta, Nikon, Panasonic, Pentax, Samsung, Sigma, Sony, Olympus. Shutter release cords may still be required. Extension cable 6185 as optional accessory. See www.kaiser-fototechnik.com for current compatibility lists.



#### All-Purpose Magnifier 4.5 x

#### Wasserwaagen

Loupe

Spirit Levels

2351	6386	6387	6393	Code number
Base magnifier for reflected and transmitted light origi- nals. With high-quality lens made of optical glass. Sharp, distortion-free image up to the edges. Eyesight correction from +1 to -2.5 for individual adjustment to one's own visual acuity. Light-weight, sturdy plastic housing. Translucent base.	Circular bubble, self- adhesive. For permanent attachment to cameras, tripods etc. Can also be screwed on. Aluminum housing, black anodized. Diameter: approx. 25 mm (1 in.)	Duplex Spirit Level. With twin levels and mounting feet for landscape and por- trait position. Transparent housing. Attaches to the camera's accessory shoe.	Triplex Spirit Level. With three levels. Two-level hori- zontal alignment for lands- cape and portrait shots without repositioning the spirit level. Transparent housing. Attaches to the camera's accessory shoe.	Visit our website at www.kaiser-fototechnik.com for more accessories.
Magnification: 4.5-fold		6385		
Lens: ø 35 mm (1.4 in.)		With twin levels for lands-		
Viewing field: ø 45 mm (suitable for 35 mm slides)		cape and portrait position. With mounting shoe and 1/4" tripod bush.		
Height: 70 mm (2.8 in.)				
Weight: 56 g (2 oz.)				
		6385		<b>KAISER</b> FOTOTECHNIK

## Important Specifications at a Glance

## **Copy Stands**



	Туре	Code no.	Column height or height (cm/in.)	Base board or illuminated area (i.a.) (cm/in.)	Original wid for focal len 50 mm	lth <sup>1)</sup> (cm/in.) gth of lens <sup>2)</sup> 100 mm	Recommended lighting units	
	RSX	5512	120 / 47.2	60×50 / 23.6×19.7	66 / 26.0	33 / 13.0	5640,	
	RS 10	5513	100 / 39.4	60x50/23.6x19.7	53 / 20.9	27 / 10.6	5547,	
	RS 1	5510	100 / 39.4	45x50/17.7x19.7	53 / 20.9	27 / 10.6	> 5545,	
E 1	RS 1	5511	100 / 39.4	45x50/17.7x19.7	53 / 20.9	27 / 10.6	5550, 5596	
	RS 1 microdrive	5507	100 / 39.4	45×50/17.7×19.7	53 / 20.9	27 / 10.6	5596	
	Vertical Stand	5504/4407	80 / 31.5	45x45/17.7x17.7	42 / 16.5	21 / 8.3	3482, 5467	
		5504/4475	100 / 39.4	45x45/17.7x17.7	53 / 20.9	27 / 10.6	3482, 5467	
Copylizer	Copylizer exe.cutive LED	5215	100 / 39.4	i.a. 50.6x36 / 19.9x14.2	53 / 20.9	27 / 10.6	5284, 5282, 5278	
RD	RSD 1.2 / RSDmot 1.2	5602/5603	120 / 47.2	68x57/26.8x22.4	60 / 23.6	30 / 11.8	5640, 5547, 5545, 5550, 5596	
	RSDmot 1.8	5600	180 / 70.9	90x73/35.4x28.7	104 / 41.0	52 / 20.5	5640, 5652, 5648	
rePRO	RSP (autoDrive) 1.5	5612/5613 with 5615 or with 5618 and 5616 or 5617	150 / 59.1 66 / 26.0 75 / 29.5	80 x 60 / 31.5 x 23.6 i.a. 48x43/18.9 x17.0	88 / 34.6	44 / 17.3	5652, 5648	
2	RSP Xtra (autoDrive)	5711/5727 with 5712 with 5630	216 / 85.0 49 / 19.3 31 / 12.2	86×60 / 33.9×23.6 86×60 / 33.9×23.6	100 / 39.4 112 / 44.1	50 / 19.7 56 / 22.1	0040	
	RSP 2motion	5710	216 / 85.0	129×89/50.8×35.0	100 / 39.4	50 / 19.7	J	
R2	RS 2 XA	5411	76 / 29.9	40 x 50 / 15.7 x 19.7	38 / 15.0	19 / 7.5	5464, 5467, 5596	
	RS 2 CP	5301	60 / 23.6	40 x 42 / 15.7 x 16.5	29 / 11.4	15 / 5.9	5464, 5467	
	R2N CP	5304	60 / 23.6	40 x 42 / 15.7 x 16.5	29 / 11.4	15 / 5.9	included	
reprokid	reprokid	5361	59 / 23.2	32 x 38 / 12.6 x 15.0	33 / 13.0	16 / 6.3	5852	
repr		5360	59 / 23.2	32 x 38 / 12.6 x 15.0	33 / 13.0	16 / 6.3	included	

1) at maximum height

2) focal length is related to full frame



## **Lighting Units**



Туре	Code no.	Power (watt)	Color temp. (Kelvin)	Illuminance <sup>1)</sup> (lux)	Time/ aperture <sup>2)</sup>	Recommended copy stands	
RB 560 AL	5640	2 x ≤ 40	5600	8000	1/30	)	
RB 555 AS	5547	$2 \times \le 28$	5600	5200	1/15	5512, 5513,	
RB 551 AB	5545	2 x ≤ 28	5600	5200	1/15	> 5510,	
RB 5070 DX2	5550	2 x 27	6000	3000	1/15	5511,	Е.
RB 5970 UV	5596	2 x 9	UV-A, 365 nm	n wave length		5507	
RB 5020 DS2	5467	2 x 17	6000	2000	1/8	5504 with 4407/4475	
RB 525 AS	5284	2 x ≤ 28	5600	5200	1/15	5215	zer
RB 521 AB	5282	2 x ≤ 28	5600	5200	1/15	5215	Copylizer
RB 5270 DX	5278	2 x 27	6000	3000	1/15	5215	ö
RB 560 AL	5640	2 x ≤ 40	5600	8000	1/30	5600, 5602, 5603	
RB 555 AS	5547	2 x ≤ 28	5600	5200	1/15		
RB 551 AB	5545	2 x ≤ 28	5600	5200	1/15	5602,	$\cap$
RB 5070 DX2	5550	2 x 27	6000	3000	1/15	5603	ВD
RB 5970 UV	5596	2 x 9	UV-A, 365 nm wave length				
RB 570 AX	5652	2 x ≤ 40	5600 8000 1/30		5600		
RB 100D	5648	2 x 100	5600	11000	1/60	5600	
RB 570 AX	5652	2 x ≤ 40	5600	8000	1/30	5612/5613 with 5615 or 5618; 5710; 5711/5727 with 5712	rePRO
RB 100D	5648	2 x 100	5600	11000	1/60	or 5630	Ψ
RB 218N HF	5464	2 x 18	5400	1160	1/4	5301, 5411	
RB 5020 DS2	5467	2 x 17	6000	4300	1/15	5301, 5411	
R2N CP	5304	2 x 18	5400	1160	1/4	included	R2
RB 5970 UV	5596	2 x 9	UV-A, 365 nm wave length		5411		
reprokid	5360	2 x 150 <sup>3)</sup>	3200	14000	1/60	included	okid
PL24 Vario 2Kit	5852	2 x 24	3200-5600	4150	1/15	5361	reprokid

1) measured with highest possible eveness of illumination in consideration of the adjustability on the vertical arms to the subject surface; reference surface: tabloid format, R2 system and reprokid: letter format

2) approx. exposure time in seconds at f=8

3) reflector lamp 3128, optional accessory



























Kaiser Fototechnik GmbH & Co. KG Im Krötenteich 2 · 74722 Buchen · Germany Tel.: +49(0)6281 4070 www.kaiser-fototechnik.de info@kaiser-fototechnik.de WEEE-Rg.-Nr. DE 34742207

**USA** MAC Group 75 Virginia Road, North White Plains, NY 10603 Tel +1 914 3473300 Fax +1 914 3473309 info@kaiserfotous.com www.kaiserfotous.com

#### Australia

Specular Pty Ltd. Sydney Showroom: Suite 18, 112 McEvoy Street NSW 2015 Alexandria Tel +61 2 79223833 kaiser@specular.com.au www.specular.com.au

United Kingdom Jay House LTD Fotospeed Lower Beversbrook IND EST Redman Road SN11 9PL Calne Tel +44 1249 714 555 Fax +44 1249 714 999 info@fotospeed.com www.fotospeed.com

#### Canada

B3K Digital 163 Queen St. E., Suite 100 M5A 1 S1 Toronto Ontario +1 416 628 8044 info@b3kdigital.com www.b3kdigital.com